# Chickamauga Lock Project Update Inland Waterways Users Board Meeting No. 94

Mr. Adam Walker
Project Manager
Nashville District
Great Lakes and Ohio River Division
22 July 2020



"The views, opinions and findings contained in this report are those of the authors(s) and should not be construed as an official Department of the Army position, policy or decision, unless so designated by other official documentation."







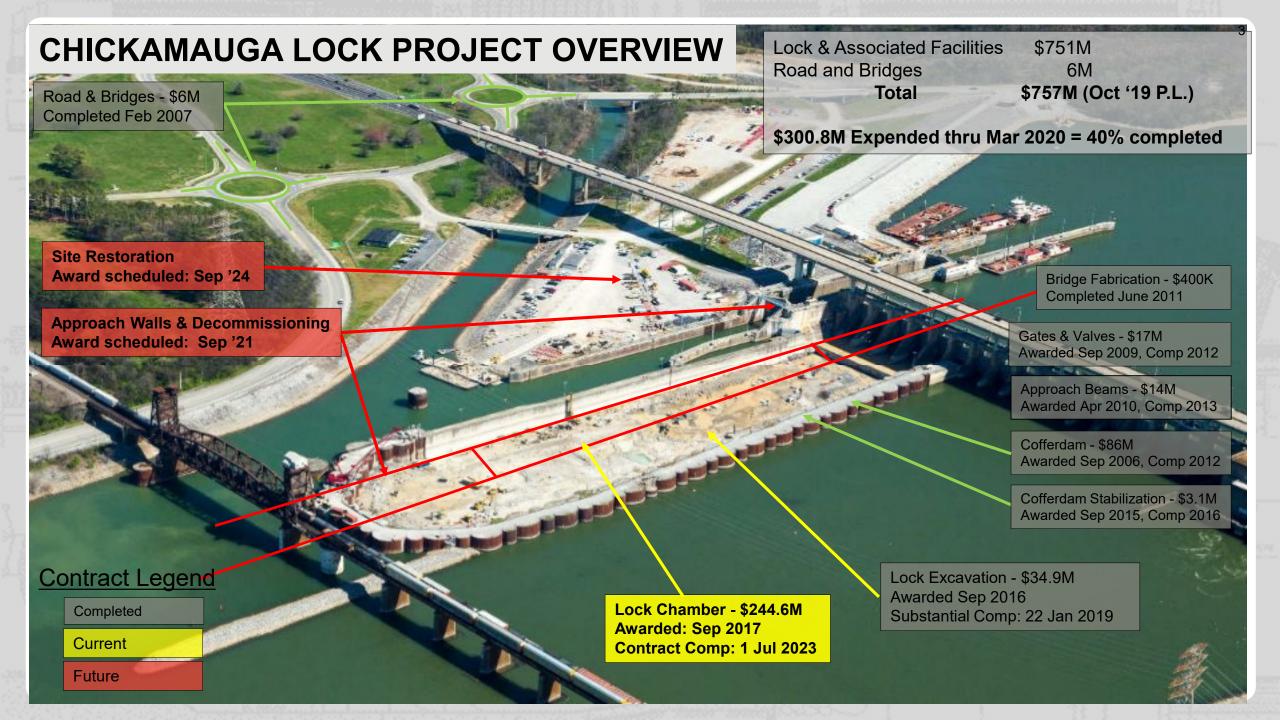
# Chickamauga Lock Replacement

- Bottom Line Up Front
  - ► Lock Excavation Construction
    - Contractor submitted change to Final Modification language
    - Contract closeout pending
  - ▶ Lock Chamber Construction
    - Exercised all Remaining Options (9-13) on 15 Jun 2020, valued at \$78.8M.
  - ► Recertified Total Project Cost Estimate:
    - \$757M (Fully Funded at FY20 Price Level assuming a Nov 2025 completion)










# **Lock Chamber Construction Contract** Option 1 – Concrete Conveyor System Option 2 – Foundation Preparation Option 3 – Foundation Preparation Option 13 – Dry Commissioning Legend **Option 4** Option 5 Option 6 Option 7 **Option 8** Option 9a Option 9 Option 10 Option 11 Option 12 Total Value (Base and Options) = \$244.6M Current Contract End Date: 1 July 2023

**Current project photos** 





2. 22 JUN 2020 – Looking at the upstream end of the cofferdam; U3 foundation preparation









## Chickamauga Lock & Dam, Tennessee River, TN

	ARRA	CG	IWTF	Total
Total Project Cost (TPC):	\$756,880,000 <sup>1</sup>			
Allocations through FY2015:	\$49,307,619	\$69,891,511	\$69,889,500	\$189,088,630
FY16 Allocation:	NA	\$14,800,000	\$14,800,000	\$29,600,000
FY17 Allocation:	NA	\$20,000,000	\$20,000,000	\$40,000,000
FY18 Allocation:	NA	\$38,250,000	\$38,250,000	\$76,500,000
FY19 Allocation:	NA	\$76,245,000	\$13,455,000	\$89,700,000
FY20 Allocation:	NA	\$66,105,000	\$35,595,000	\$101,700,000
Total Allocations to Date:	\$49,307,619	\$285,291,511	\$191,989,500	\$526,588,630
Remaining TPC Balance:				\$230,291,370
Remaining Balance Change From	-\$102,486,000			

Note: <sup>1</sup>Project cost data is reflective of Jun 2020 certified cost at a Oct 2019 price level, Fully Funded, Nov 2025 completion

#### **Changes**

**Includes FY20 Allocation and reduced Total Project Cost Estimate** 

#### **Funding Overview**

Authorized Cost: \$757,666,000 (Oct 17 \$)
 902 Limit: \$909,199,200 (Oct 17 \$)

ARRA Funds: \$49,307,619 (total FY09-12)

ARRA Funds. \$49,307,619 (total F109-12)
 Engineering & Design Cost: \$58,486,000 (thru FY19)

Supervision & Admin Cost: \$ 11,613,000 (thru FY19)

Mitigation Cost: TBD

#### **Current Status of the Project**

- Lock Chamber contract (fully awarded) valued at ~\$244.6M; 26% financially complete.
- Lock Excavation contract contract closeout pending.

#### **Next Steps**

- Lock Excavation Contract preparing final VEQ Mod.
- Lock Chamber Contract rebaseline Contractor work schedule to include options exercised on 15 June 2020.
- Approach Wall and Decommissioning Contract Developing Plans &Specifications package for anticipated FY21 award. 60% Agency Technical Review scheduled to begin 21 Aug 2020.



## Chickamauga Lock & Dam, Tennessee River, TN

Schedule of Remaining Work	Design Initiated	Contract Award	Construction Complete *	Project Benefits**	Capitalized Cost Closeout
Task 1 – Approach Walls Fabrication	30-Mar-04	05-Apr-10	08-Mar-13		
Task 2 – Cofferdam Stabilization	31-Sep-05	25-Sep-15	18-Jul-16		
Task 3 – Lock Excavation	31-Sep-05	26-Sep-16	1 Feb 2019***		
Task 4 – Lock Chamber	11-Aug-05	28-Sep-17	01 Jul 2023		
Task 5 – Approach Walls and Decommission	11-Aug-05	30-Sep-21	Dec 2024	Nov 2023	
Task 6 – Site Restoration	11-Aug-05	30-Sep-24	Nov 2025		







<sup>\*</sup>Dates are achievable based on the most efficient funding profile.

<sup>\*\*</sup>Based on June 2020 Certified cost estimate Cost and Schedule Risk Assessment, the project has an 80% confidence level of being completed by Aug 2027.

<sup>\*\*\*</sup>Date Lock Excavation contractor demobilized from cofferdam work area and laydown yard.

# Chickamauga Lock Project Time and Cost Scorecard



### **Expenditures** 1 Apr

Planned (BCWS) \$302.9M Earned (BCWP) \$299.0M Actual (ACWP) \$300.8M

**BCWP:** Reports the value (based on %

complete) of the work performed to date.

Apr Schedule 1 Apr \$302.9M (Baseline)/(Current) \$299.0M Project Complete Jan 2027 / Nov 2025

Lock Operational Jan 2027 / Nov 2025

Measures: Planned project completion and Lock operational

dates

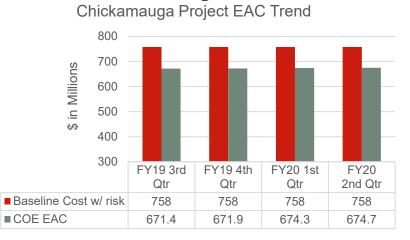
Target: Lock Chamber contract completion July 2023



#### Target:

Actual as compared to Planned: (<1% = Green) (>1% and <3% = Yellow) and (>3% = Red)

## **Budget**



## **Major Activity Schedule**

Activity	Baseline	Current
Lock Excavation – Contract Closeout	18 Dec 2018	30 Aug 2020
Lock Chamber – Submit Rebaselined Contract Schedule	NA	July 2020
Approach Wall and Decommissioning Contract 60% P&S ATR	13 April 2020	21 Aug 2020







# **Total Project Cost Estimate – 2018 & 2020 Comparison**

	Previous TPCE (FY18 Price Level)	Current TPCE (FY20 Price Level)
Project First Cost	\$731,320,000	\$ 732,323,000
Fully Funded Cost	\$ 757,666,000	\$ 756,880,000
<b>Estimated On-line Date</b>	Sept 2023	Nov 2023
Project Completion (Base)	Dec 2024	Nov 2025
Project Completion (80% confidence level)	Jan 2027	Aug 2027
Cost Contingency	19%	18.4%
Schedule Contingency	25 Months	21.5 Months







# **Chickamauga Lock Summary and Challenges**

- Lock Excavation contract is substantially complete.
  - Contract closeout pending final modification negotiations with Contractor.
- Lock Chamber contract on-going.
  - All options exercised as of 15 June 2020.
- Efficient Funding Profile:

	FY 2020	FY 2021	FY 2022	FY 2023	FY 2024	FY2025	Total
Previous	\$94.5M	\$76.0M	\$74.8M	\$87.3M	\$34.7M	\$0	\$367.3M
July 2020	-	\$60.4M	\$88.5M	\$62.8M	\$10.6M	\$8M	\$230.3M





